

240.4511 | 3/4" Volume Control

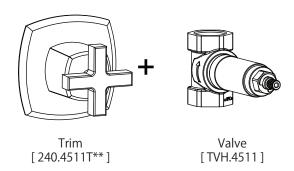




- Turn Handle to turn on/off water flow.
- Includes valve (TVH.4511)
- Valve Flow Rate 13.0 GPM @ 60 PSI
- Extension Available TVH.E137**



• ASME A112.18.1 / CSA B125.1



Belgian Mirror Finish



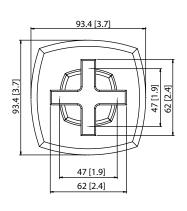
Legislation Compliance

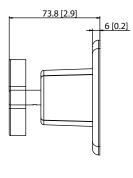


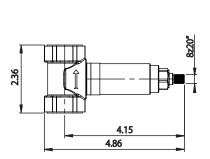
ZeroDrip Technology



Technical Diagram



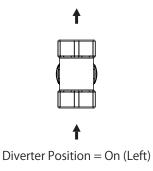




See Spec Sheet For TVH.4511 For Detailed Information On Valve.



Water Flow Diagram





Diverter Position = Off (Top)